

# High Performance EMC/RFI Filter with Earth Line Choke



- Rated currents up to 15 A
- Excellent attenuation performance
- Integrated earth line choke
- Complies with IEC/EN 60601-1
- Snap-in versions (S and S1 type)
- Hot inlet versions (HI type)



### **Technical Specifications**

Maximum continuous operating voltage	250 VAC, 50/60 Hz			
Nominal operating voltage	230 VAC			
Rated currents	1 to 15 A @ 50°C			
Operating frequency	DC to 400 Hz			
High potential test voltage	P -> PE 2000 VAC for 2 sec (standard types) P -> PE 2500 VAC for 2 sec (B types) P -> N 1000 VAC for 2 sec			
Temperature range (operation and storage)	-25°C to +85°C (25/85/21)			
Protection category	IP 40 according to IEC 60529			
Flammability corresponding to	Plastic material: UL 94 V0			
Approvals by rated current	1 to 10 A (ENEC, CQC) 1 to 15 A (UL, CSA)			
Design corresponding to	UL 1283, CSA 22.2 No. 8 1986, IEC/EN 60939			
MTBF (Mil-HB-217F)	>1,710,000 h @ 50°C/230 V			

### Approvals & Compliances



(CQC except HI-types)

The FN 9233 E IEC inlet filter combines an IEC inlet and mains filter with excellent filter attenuation in a small form factor. The FN 9233 E high performance power entry module offers additional EMI suppression on the earth line. Choosing the FN 9233 E product line brings you the rapid availability of a standard filter associated with the necessary safety acceptances. Standard IEC connector filters are a practical solution helping you to pass EMI system approval in a short time. A wide selection on amperage ratings, output connections, mounting possibilities and filters for medical applications are designed to offer you the desired solution. For types without additional earth line choke please consult the FN 9233 data sheet.

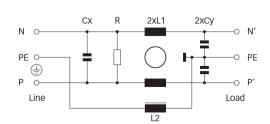
### **Features and Benefits**

- Exceptional conducted attenuation performance, based on chokes with high saturation resistance and excellent thermal behavior
- Rear/front or snap-in mounting
- Without earth line choke see FN 9233 data sheet
- FN 9233 B versions comply with the requirements of 1MOP acc. to IEC/EN 60601-1 for creepage and clearance, leakage current and high potential testing
- Wide mounting flanges available
- Different output connections offering maximum flexibility for assembly
- Custom-specific versions are available on request

# **Typical Applications**

- Portable electrical and electronic equipment
- Small to medium-sized machines and household equipment
- Single-phase power supplies, switch-mode power supplies
- Test and measurement equipment
- Medical equipment
- Rack mounting equipment

### Typical electrical schematic



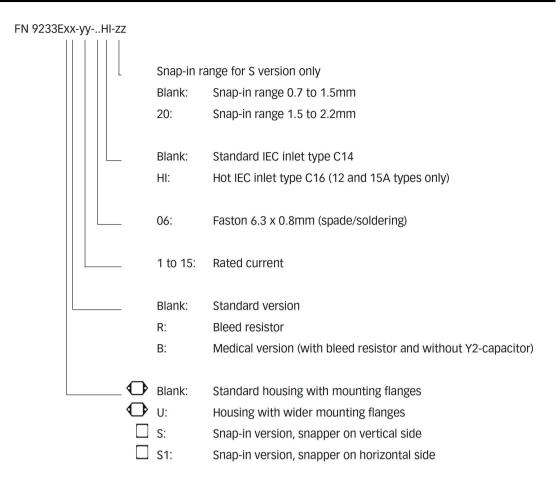
# 2 IEC Inlet Filters

# **Filter Selection Table**

Filter	Rated current Leakage current*		Inductance Capacitance			acitance	Resistance	Output connections	Weight
	@ 50°C(25 °C)	@ 250 VAC/50 Hz	L1	L2	Cx	Су	R		
		(@ 120 VAC/60 Hz)							
	[A]	[mA]	[mH]	[mH]	[μ <b>F</b> ]	[nF]	[kΩ]		[g]
FN 9233 Ex-1-06	1 (1.2)	0.31 (0.18)	22.5	0.4	0.1	2.2		-06	46
FN 9233 Ex-3-06	3 (3.5)	0.31 (0.18)	4.6	0.4	0.1	2.2		-06	46
FN 9233 Ex-6-06	6 (7.2)	0.31 (0.18)	1.6	0.4	0.1	2.2		-06	46
FN 9233 Ex-8-06	8 (10.6)	0.31 (0.18)	0.9	0.4	0.1	2.2		-06	46
FN 9233 Ex-10-06	10 (11.6)	0.31 (0.18)	0.45	0.4	0.1	2.2		-06	46
FN 9233 Ex-12-06	12 (12)	0.31 (0.18)	0.27	0.1	0.1	2.2		-06	46
FN 9233 Ex-15-06	15 (15)	0.31 (0.18)	0.2	0.1	0.1	2.2		-06	46
FN 9233 Ex-12-06HI	12 (12)	0.31 (0.18)	0.27	0.1	0.1	2.2		-06	46
FN 9233 Ex-15-06HI	15 (15)	0.31 (0.18)	0.2	0.1	0.1	2.2		-06	46
FN 9233 ExR-1-06	1 (1.2)	0.31 (0.18)	22.5	0.4	0.1	2.2	1000	-06	46
FN 9233 ExR-3-06	3 (3.5)	0.31 (0.18)	4.6	0.4	0.1	2.2	1000	-06	46
FN 9233 ExR-6-06	6 (7.2)	0.31 (0.18)	1.6	0.4	0.1	2.2	1000	-06	46
FN 9233 ExR-8-06	8 (10.6)	0.31 (0.18)	0.9	0.4	0.1	2.2	1000	-06	46
FN 9233 ExR-10-06	10 (11.6)	0.31 (0.18)	0.45	0.4	0.1	2.2	1000	-06	46
FN 9233 ExR-12-06	12 (12)	0.31 (0.18)	0.27	0.1	0.1	2.2	1000	-06	46
FN 9233 ExR-15-06	15 (15)	0.31 (0.18)	0.2	0.1	0.1	2.2	1000	-06	46
FN 9233 ExR-12-06HI	12 (12)	0.31 (0.18)	0.27	0.1	0.1	2.2	1000	-06	46
FN 9233 ExR-15-06HI	15 (15)	0.31 (0.18)	0.2	0.1	0.1	2.2	1000	-06	46
FN 9233 ExB-1-06	1 (1.2)	0.00	22.5	0.4	0.1		1000	-06	46
FN 9233 ExB-3-06	3 (3.5)	0.00	4.6	0.4	0.1		1000	-06	46
FN 9233 ExB-6-06	6 (7.2)	0.00	1.6	0.4	0.1		1000	-06	46
FN 9233 ExB-8-06	8 (10.6)	0.00	0.9	0.4	0.1		1000	-06	46
FN 9233 ExB-10-06	10 (11.6)	0.00	0.45	0.4	0.1		1000	-06	46
FN 9233 ExB-12-06	12 (12)	0.00	0.43	0.4	0.1		1000	-06	46
FN 9233 ExB-15-06	15 (15)	0.00	0.2	0.1	0.1		1000	-06	46
FN 9233 ExB-12-06HI	12 (12)	0.00	0.27	0.1	0.1		1000	-06	46
FN 9233 ExB-12-06HI	15 (15)	0.00	0.27	0.1	0.1		1000	-06	46
FIN 9233 EXD-13-UODI	15 (15)	0.00	0.2	0.1	0.1		1000	-00	40

<sup>\*</sup> Maximum leakage under normal operating conditions (acc. to IEC60939-3). Note: if the neutral line is interrupted, worst case leakage could reach twice this

# Product selector

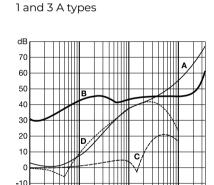


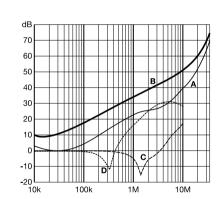
For example: FN 9233 E-15-06, FN 9233 ES1B-10-06-20, FN 9233 ER-12-06HI, FN 9233 EUB-8-06-20

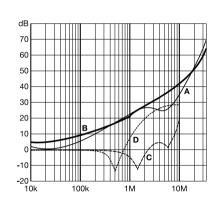
# **Typical Filter Attenuation**

Per CISPR 17; A=50  $\Omega$ /50  $\Omega$  sym; B=50  $\Omega$ /50  $\Omega$  asym; C=0.1  $\Omega$ /100  $\Omega$  sym; D=100  $\Omega$ /0.1  $\Omega$  sym

6 to 10 A types

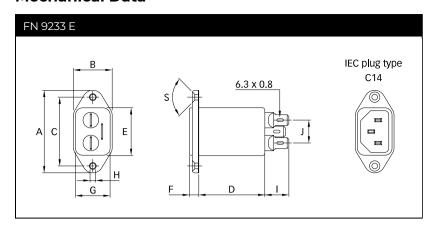


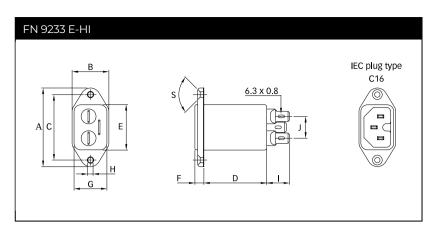


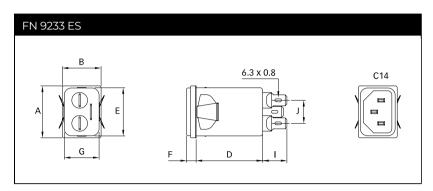


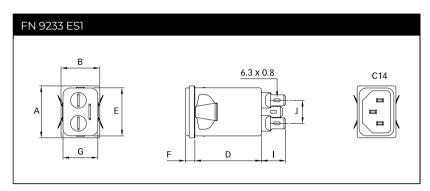
12 and 15 A types

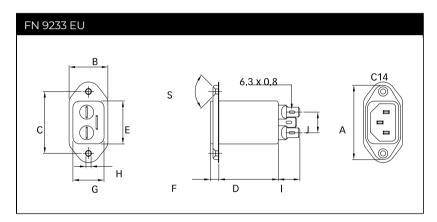
# **Mechanical Data**





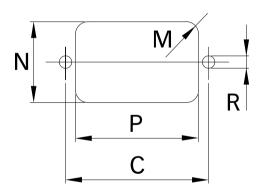


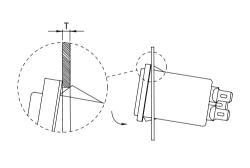




# Panel cut out

# Installation





5 IEC Inlet Filters | Schaffner Group | DATA | SHEET | 29. Jan 2025

# **Dimensions**

	FN 9233 E	FN 9233 EU	FN 9233 ES	FN 9233 ES1	FN 9233 E-HI	Tol.
Α	48	48	29.9	29.9	48	
В	22.4	25	22.4	22.4	22.4	
С	40	40			40	0.2
D	47.1	47.1	47.1	47.1	47.1	
E	27.8	27.7	27.8	27.8	27.8	+0.6/-0
F	5.7	5.7	5.7	5.7	5.7	
G	20.1	20.1	20.1	20.1	20.1	+0.6/-0
Н	Ø3.3	Ø3.3			Ø3.3	
1	14	14	14	14	14	
J	13.3	13.3	13.3	13.3	13.3	
М	R ≤3	R ≤3	R ≤1.5	R ≤1.5	R ≤3	
N	21.5	21.5	20.8	21.9	21.5	
P	28.5	28.5	29.4	28.5	28.5	
R*	M3	M3			M3	
S	90°	90°			90°	
T**			0.7 - 1.5	0.7 - 1.5		
T**			1.5 - 2.2	1.5 - 2.2		

 $<sup>^{\</sup>ast}$  Recommended torque for M3 (90° countersunk flat head) is 0.5 Nm

All dimensions in mm; 1 inch = 25.4 mm Tolerances according: ISO 2768-m/EN 22768-m

Please visit  $\underline{www.schaffner.com}$  to find more details on connectors.

 $<sup>\</sup>ensuremath{^{**}}$  For selecting the panel thickness, please refer to the filter selector table.

### Schaffner GroupDATASHEET29. Jan 2025

### **Accessories**

### IL 13P IEC C13 Rewireable Connectors with Locking System



The locking system has a tensile force of typical 300N. It is recommended to use it with flange mount filters. For details refer to our Application Note "Using IEC Lock Power Cords with IEC Inlets

Schaffner power connector with IEC lock guard against accidental disconnection of all electrical appliances with an IEC inlet. No exchange or modification of the IEC inlet or IEC inlet filter system is needed. Easy retrofit .for all electronic equipments and devices

# IL 13P IEC C13 Rewireable Angled Connectors with Locking System



- Protects appliances that are vulnerable to vibration
- Connector cannot be accidentally pulled or vibrated out of the inlet
- Space availability/constraints
- Different angles for ease of access
- Space saving
- Release locking mechanism
- Prevents accidental disconnection

# Power Cord with angled Locking System C13



- Protects appliances that are vulnerable to vibration
- Connector cannot be accidentally pulled or vibrated out of the inlet
- Space availability/constraints
- Different angles for ease of access
- Space saving
- Release locking mechanism
- Prevents accidental disconnection

# Headquarters, Global Innovation and Development

#### **Switzerland**

### **Schaffner Group**

Industrie Nord Nordstrasse 5 4542

Luterbach

+41 32 681 66 26

info@schaffner.com

To find your local partner within Schaffner's global network <u>schaffner.com</u>

# © 2025 Schaffner Group

The content of this document has been carefully checked and understood. However, neither Schaffner nor its subsidiaries assume any liability whatsoever for any errors or inaccuracies of this document and the consequences thereof. Published specifica-tionsw are subject to change without notice. Product suitability for any area of application must ultimately be determined by the customer. In all cases, products must never be operated outside their published specifications. Schaffner does not guarantee the availability of all published products. This disclaimer shall be governed by substantive Swiss law and resulting disputes shall be settled by the courts at the place of business of Schaffner Holding AG. Latest publications and a complete disclaimer can be downloa-ded from the Schaffner website. All trademarks recognized.

# Sales and Application Centers

### **Finland**

### Schaffner Oy

Lohjanharjuntie 1109

08500

Lohja

+ 358 50 468 72 84

finlandsales@schaffner.com

#### France

### Schaffner EMC S.A.S.

16-20 Rue Louis Rameau

95875

Bezons

+33 1 34 34 30 60

francesales@schaffner.com

#### Germany

### **Schaffner Deutschland GmbH**

Ohiostr. 8 76149 Karlsruhe

+49 721 56910 germanysales@schaffner.com

#### Italy

### Schaffner EMC S.r.l.

Via Ticino, 30 20900 Monza (MB) +39 335 120 44 32

italysales@schaffner.com

#### Janan

### Schaffner EMC K.K.

ISM Sangenjaya 7F 1-32-12 Kamiuma Setagaya-ku

154-0011 Tokyo

+81 3 5712 3650

japansales@schaffner.com

### Singapore

### Schaffner EMC Pte Ltd.

Blk 3015A Ubi Road 1 #05-09 Kampong Ubi Industrial Estate

408705

Singapore

+65 63773283

singaporesales@schaffner.com

#### Sweden

### Schaffner EMC AB

Östermalmstrorg 1 114 42

Stockholm

+46 8 5050 2425

swedensales@schaffner.com

### **Switzerland**

#### **Schaffner EMV AG**

Industrie Nord Nordstrasse 5 4542 Luterbach

+41 32 681 66 26

switzerlandsales@schaffner.com

### India

### Schaffner India Pvt. Ltd

Regus World Trade Centre WTC 22nd Floor Unit No 2238 Brigade

Gateway Campus 26/1 Dr. Rajkumar Road Malleshwaram (W)

560055

Bangalore

+91 8067935355

indiasales@schaffner.com

### **United Kingdom**

#### Schaffner Ltd.

Suite 1 Oakmede Place

Terrace Road RG42 4JF

Binfield

+44 118 9770070

schaffner.uksales@te.com

### **United States**

### Schaffner EMC Inc.

52 Mayfield Avenue Edison, New Jersey +1 732 225 9533

usasales@schaffner.com