FN2220-300-99-C2222-R99

SAP Code: 822427



Chassis mount	
■ 300 A EMC filter with bus bars	







Family Technical Specifications

Maximum continuous operating voltage	500 VDC (FN223X) 1000 VDC (FN222X, FN224X)
Certified to	UL 60939-3, IEC 60939-3, CSA 22.2 No. 8-13
Output connections	Ni-plated busbars
Pollution degree	PD 3 acc. IEC 60664-1
Overvoltage category	II acc. IEC 60664-1
Surge withstand	DC+/DC- to PE: 4000 V (FN223X) / 6000 V (FN224X) FN224X) DC+ to DC-: 2000 V acc. to IEC 61000-4-5
Altitude	up to 2000 m no derating applies. Above 2 derating acc. to IEC 60664-1 applies
Operating frequency	DC
Protection category	IP00 acc. to IEC 60529
Vibration and shock	3M12 (operation) acc. to IEC 60721-3-3
Flammability corresponding to	Plastics: UL 94 V-0
MTBF	> 300,000 hours
Rated currents	300
Overload capability	6x rated current for 1 sec, once per hour 1.5x rated current for 1 minute, once per h
Cooling	Natural convection AN
Climatic class	40/100/21 acc. to IEC 60068-1
Temperature range (operation and storage)	-40 ℃ to +100 ℃ (with current derating >5
High potential test voltage	DC+/DC> PE 2500 VDC for 2 s (FN223X)* DC+ -> DC- 3600 VDC for 2 s (FN222X, FN2

(FN222X 2000 m hour •55 ℃) 224X)* DC+ -> DC- 2000 VDC for 2 s (FN223X)* DC+/DC- -> PE 5000 VDC for 2 s (FN222X, FN224X)*



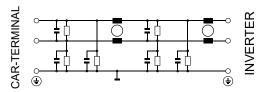
Features and Benefits

- FN222X, FN223X and FN224X series of filters provides state-of-the-art EMI attenuation with a choice of three performance levels
- The filters are built to fit perfectly to high power EV charging applications
- The shape allows a convenient and space-saving installation
- Fulfills the requirements in IEC/EN 61851-23 Electric vehicle conductive charging system
- Fulfills the requirements in UL 2202 Electric Vehicle (EV) Charging System Equipment
- FN224X offers voltage and performance ratings of FN222X on a smaller footprint

Typical Applications

- High Power EV DC charging beyond HPC350 (500 A @ 920 V)
- Two voltage levels (500 VDC and 1000 VDC) for CHAdeMO and CCS

Typical electrical schematic



*High potential test voltage: Repetition with max. 80% of specified values

General Specification

Voltage AC	1000 (Volt)
Nominal Frequency	DC
Rated Current @ambient	300
Ambient temperature [°C]	55

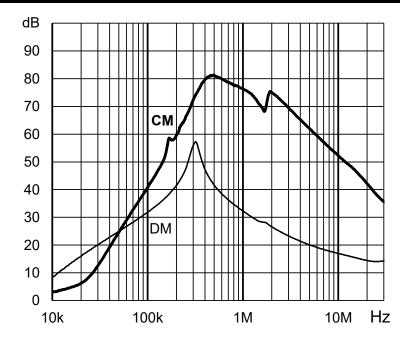
Electric Specification

Input terminal	99 - special / busbar
Output terminal	99 - special / busbar
Resistance	10 (Kiloohm)

Attenuation Specification

CM attenuation @ 150kHz [dB]	51 (Decibels)
DM attenuation @ 150kHz [dB]	36 (Decibels)
Capacitance Cyl [nF]	330 (Nanofarad)
Capacitance Cy2 [nF]	330 (Nanofarad)
	· · · · · · · · · · · · · · · · · · ·

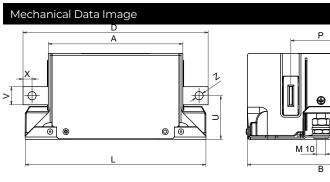
Attenuation graph

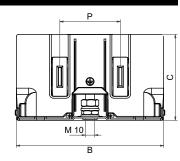


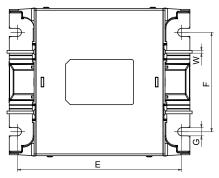
Mechanic Specification

Length [mm]	149
Width [mm]	163
Height [mm]	95
Volume [cm3]	2307 (Cubic Centimeter)
NetWeight [g]	2850 (Gram)

Schaffner schemes







Dimensions

A [mm]	145
B [mm]	163
C [mm]	95
D [mm]	210
E [mm]	182
F [mm]	110
G [mm]	9
L [mm]	200
P [mm]	67
U [mm]	48
V [mm]	25
W [mm]	4
X [mm]	12.5
Z [mm]	11