FN2090Z-1-06

SAP Code: 802975



| I A EMC filter with fast-ons |
|------------------------------|
| General |
| I Phase |
| |



Chassis mount



Family Technical Specifications

| Rated voltage* | 250 VAC, 50/60 Hz 250 VDC |
|---|---|
| Operating frequency | DC to 400 Hz |
| Altitude | 2000m (above derating applies)** |
| Rated currents | 1 |
| High potential test voltage | P -> N 1100 VDC for 2 sec P -> PE 2000 VAC for 2 sec (equiv. cap <88 nF) P -> PE 2550 VDC for 2 sec (equiv. cap >88 nF) P -> PE 2500 VAC for 2 sec (B types) |
| Temperature range (operation and storage) | -25°C to +100°C (25/100/21)** |
| Certified to | UL 1283, CSA 22.2 No. 8 1986, IEC/EN 60939 (applies to AC and DC applications) |
| Flammability corresponding to | Laces for -07 version: UL 94 VW-1 Terminal plastic for -06/-08 version: UL 94 V-0 Grommet for -07 version: UL 94 V-0 |
| Surge pulse protection (Z type) | Helps compliance to IEC61000-4-5 (Differential Mode only) |
| Overvoltage category | II acc. IEC 60664-1 |
| Pollution degree | 2 acc. IEC 60664-1 |

* maximum RMS operating voltage at rated frequency or the maximum DC operating voltage ** for dedicated requests exceeding this specification (e.g. -40 °C or higher altitude) please contact your local Schaffner Sales office

Approvals & Compliances



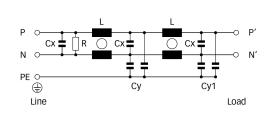
Features and Benefits

- FN 2090 two-stage filters are designed for easy and fast chassis mounting.
- FN 2090 B versions without capacitors to earth comply to 1MOP for ME (medical equipment) acc. IEC 60601-1
- FN 2090 A versions with low capacitance to earth for safety critical applications with a requirement for low leakage currents.
- FN 2090 filters offers an optimized filter range for enhanced performance AC and DC applications, in same compact size (KK, LL, NN types)
- All filters provide an exceptional conducted attenuation performance, based on chokes with high permeable core material.
- FN 2090 two-stage filters are designed for noisy applications requiring excellent filter performance.
- The higher inductivity offers increased attenuation performance with the same form factor as FN 2060 and FN 2080 series.
- All FN 2090 filters can be delivered with optional surge pulse protection (Z type).
- FN 2090 filters are also available as singlestage filters (FN 2030 series).
- Various terminal options allow you to select the desired connection style.

Typical Applications

- Electrical and electronic equipment
- Consumer goods
- Household equipment
- Building automation
- Industrial applications
- Machinery
- Medical equipment
- Electronic data processing equipment
- Office automation and datacom equipment
- Various noisy applications requiring high filter
- performance

Typical electrical schematic



General Specification

| | 252.07.19 |
|--------------------------|------------|
| Voltage AC | 250 (Volt) |
| Nominal Frequency | 50 |
| Rated Current @ambient | 1 |
| Ambient temperature [°C] | 40 |

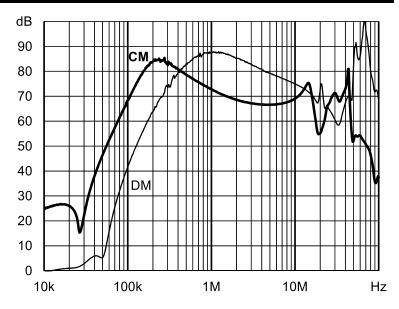
Electric Specification

| Leakage current (IEC60939) [mA] | 0.45 |
|----------------------------------|------------------------------|
| Leakage current (Schaffner) [mA] | 0.91 |
| Input terminal | 06 - faston 6.3x0.8/sold lug |
| Output terminal | 06 - faston 6.3x0.8/sold lug |
| Resistance | 680 (Kiloohm) |

Attenuation Specification

| CM attenuation @ 150kHz [dB] | 71 (Decibels) |
|------------------------------|-------------------|
| DM attenuation @ 150kHz [dB] | 66 (Decibels) |
| Inductance L1 [µH] | 20 (Millihenry) |
| Capacitance Cx1 [µF] | 0.22 (Microfarad) |
| Capacitance Cyl [nF] | 2.22 (Nanofarad) |
| Capacitance Cy2 [nF] | 1 (Nanofarad) |

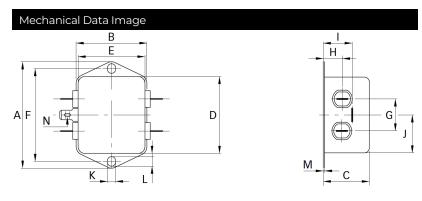
Attenuation graph



Mechanic Specification

| Length [mm] | 50.5 |
|----------------|---------------------------------------|
| Width [mm] | 44.5 |
| Height [mm] | 22.3 |
| Volume [cm3] | 50 (Cubic Centimeter) |
| NetWeight [g] | 73 (Gram) |
| Power Loss [W] | 1.8 (Watt) |
| | · · · · · · · · · · · · · · · · · · · |

Schaffner schemes



Dimensions

| A [main] | 71 |
|----------|-----------|
| A [mm] | |
| B [mm] | 46.6 |
| C [mm] | 22.3 |
| D [mm] | 50.5 |
| E [mm] | 44.5 |
| F [mm] | 61 |
| G [mm] | 21 |
| H [mm] | 10.8 |
| l [mm] | 16.8 |
| J [mm] | 25.25 |
| K [mm] | 5.3 |
| L [mm] | 6.3 |
| M [mm] | 0.7 |
| N [mm] | 6.3 × 0.8 |
| 0 [mm] | 8.3 |
| P [mm] | 14 |