

FN2080-1-07

SAP Code: 812910



- Chassis mount
- 1 A EMC filter with wire leads
- General
- 1 Phase

Buy article now



Family Technical Specifications

Rated voltage*250 VAC, 50/60 Hz 250 VDCOperating frequencyDC to 400 HzHigh potential test voltageP → PE 2000 VAC for 2 sec P → PE 2500 VAC for 2 sec (B types) P → N 1100 VDC for 2 secTemperature range (operation and storage)-25°C to +100°C (25/100/21)**Certified toUL 1283, CSA 22.2 No. 8 1986, IEC/EN 60939 (applies to AC and DC applications)Flammability corresponding toLaces for -07 version: UL 94 VW-1 Terminal plastic for -06/-08 version: UL 94 V-0 Grommet for -07 version: UL 94 V-0Design corresponding toUL 1283, CSA 22.2 No. 8 1986, IEC/EN 60939Overvoltage categoryII acc. IEC 60664-1Pollution degree2 acc. IEC 60664-1Altitude2000m (above derating applies)**Rated currents1		
High potential test voltage P -> PE 2000 VAC for 2 sec P -> PE 2500 VAC for 2 sec (B types) P -> N 1100 VDC for 2 sec Temperature range (operation and storage) Certified to UL 1283, CSA 22.2 No. 8 1986, IEC/EN 60939 (applies to AC and DC applications) Flammability corresponding to Laces for -07 version: UL 94 VW-1 Terminal plastic for -06/-08 version: UL 94 V-0 Grommet for -07 version: UL 94 V-0 UL 1283, CSA 22.2 No. 8 1986, IEC/EN 60939 UL 1283, CSA 22.2 No. 8 1986, IEC/EN 60939 Il acc. IEC 60664-1 Pollution degree 2 acc. IEC 60664-1 Altitude	Rated voltage*	'
P -> PE 2500 VAC for 2 sec (B types) P -> N 1100 VDC for 2 sec Temperature range (operation and storage) Certified to UL 1283, CSA 22.2 No. 8 1986, IEC/EN 60939 (applies to AC and DC applications) Flammability corresponding to Laces for -07 version: UL 94 VW-1 Terminal plastic for -06/-08 version: UL 94 V-0 Grommet for -07 version: UL 94 V-0 UL 1283, CSA 22.2 No. 8 1986, IEC/EN 60939 UL 1283, CSA 22.2 No. 8 1986, IEC/EN 60939 Overvoltage category Il acc. IEC 60664-1 Pollution degree Altitude 2000m (above derating applies)**	Operating frequency	DC to 400 Hz
Certified to UL 1283, CSA 22.2 No. 8 1986, IEC/EN 60939 (applies to AC and DC applications) Flammability corresponding to Laces for -07 version: UL 94 VW-1 Terminal plastic for -06/-08 version: UL 94 V-0 Grommet for -07 version: UL 94 V-0 UL 1283, CSA 22.2 No. 8 1986, IEC/EN 60939 Overvoltage category Pollution degree 2 acc. IEC 60664-1 Altitude 2000m (above derating applies)**	High potential test voltage	P -> PE 2500 VAC for 2 sec (B types)
AC and DC applications) Laces for -07 version: UL 94 VW-1 Terminal plastic for -06/-08 version: UL 94 V-0 Grommet for -07 version: UL 94 V-0 UL 1283, CSA 22.2 No. 8 1986, IEC/EN 60939 Overvoltage category Il acc. IEC 60664-1 Pollution degree 2 acc. IEC 60664-1 Altitude 2000m (above derating applies)**	Temperature range (operation and storage)	-25°C to +100°C (25/100/21)**
Terminal plastic for -06/-08 version: UL 94 V-0 Grommet for -07 version: UL 94 V-0 UL 1283, CSA 22.2 No. 8 1986, IEC/EN 60939 Overvoltage category Il acc. IEC 60664-1 Pollution degree 2 acc. IEC 60664-1 Altitude 2000m (above derating applies)**	Certified to	
Overvoltage category Pollution degree Altitude Il acc. IEC 60664-1 2 acc. IEC 60664-1 2000m (above derating applies)**	Flammability corresponding to	Terminal plastic for -06/-08 version: UL 94 V-0
Pollution degree 2 acc. IEC 60664-1 Altitude 2000m (above derating applies)**	Design corresponding to	UL 1283, CSA 22.2 No. 8 1986, IEC/EN 60939
Altitude 2000m (above derating applies)**	Overvoltage category	II acc. IEC 60664-1
	Pollution degree	2 acc. IEC 60664-1
Rated currents 1	Altitude	2000m (above derating applies)**
	Rated currents	1

^{*} maximum RMS operating voltage at rated frequency or the maximum DC operating voltage ** for dedicated requests exceeding this specification (e.g. -40 $^{\circ}$ C or higher altitude) please contact your local Schaffner Sales office

Approvals & Compliances











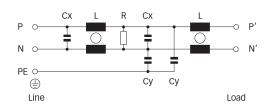
Features and Benefits

- FN 2080 two-stage filters are designed for easy and fast chassis mounting
- FN 2080 B versions without capacitors to earth comply to 1MOP for ME (medical equipment) acc. IEC 60601-1
- FN 2808 A version with low capacitance to earth for safety critical applications with necessity for low leakage currents
- All filters provide a high conducted attenuation performance, based on chokes with high saturation resistance and excellent thermal behavior
- FN 2080 two-stage filters are designed with good low frequency attenuation
- FN 2080 filters are also available as single- stage filters
- FN 2080 filters are also available with two common mode choke configuration (FN 2070 series)
- Various terminal options allow you to select the desired connection style

Typical Applications

- Electrical and electronic equipment
- Lighting applications (due to high differential mode inductance)
- Consumer goods
- Household equipment
- Building automation
- Industrial applications
- Machinery
- Medical equipment
- Electronic data processing equipment
- Office automation and datacom equipment
- Various noisy applications requiering good filter performance

Typical electrical schematic



General Specification

Voltage AC	250 (Volt)
Nominal Frequency	50
Rated Current @ambient	1
Ambient temperature [°C]	40

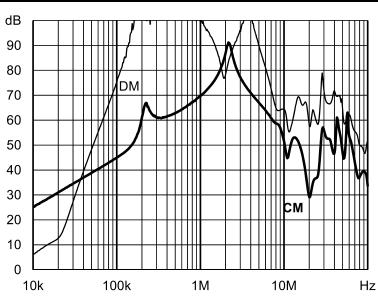
Electric Specification

Leakage current (IEC60939) [mA]	0.66
Leakage current (Schaffner) [mA]	1.33
Input terminal	07 - wire
Output terminal	07 - wire
Resistance	1000 (Kiloohm)

Attenuation Specification

CM attenuation @ 150kHz [dB]	46 (Decibels)
DM attenuation @ 150kHz [dB]	37 (Decibels)
Inductance L1 [µH]	22 (Millihenry)
Inductance L2 [µH]	490
Capacitance Cx1 [µF]	0.33 (Microfarad)
Capacitance Cy1 [nF]	4.7 (Nanofarad)

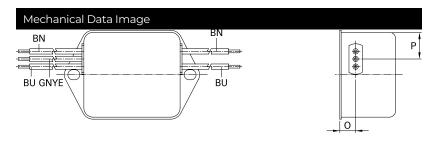




Mechanic Specification

Length [mm]	64.8
Width [mm]	49.8
Height [mm]	30.3
Volume [cm3]	98 (Cubic Centimeter)
NetWeight [g]	200 (Gram)
Power Loss [W]	2.6 (Watt)

Schaffner schemes



Dimensions

A [mm]	85
B [mm]	54
C [mm]	30.3
D [mm]	64.8
E [mm]	49.8
F [mm]	75
G [mm]	27
H [mm]	12.3
I [mm]	20.8
J [mm]	19.9
K [mm]	5.3
L [mm]	6.3
M [mm]	0.7
N [mm]	6.3 x 0.8
O [mm]	8.3
P [mm]	14.9