

## FN2080B-6-06

SAP Code: 800781



- Chassis mount
- 6 A EMC filter with fast-ons
- General
- 1 Phase

Buy article now



### **Family Technical Specifications**

Rated voltage*  250 VAC, 50/60 Hz 250 VDC  Design corresponding to  Design corresponding to  Design corresponding to  Page 250 VAC, 50/60 Hz 250 VDC  Design category  Pollution degree  Altitude  250 VAC, 50/60 Hz 250 VAC for 2 sec  P -> PE 2000 VAC for 2 sec (B types) P -> N 1100 VDC for 2 sec  P -> PE 2500 VAC for 2 sec (B types) P -> N 1100 VDC for 2 sec  UL 1283, CSA 22.2 No. 8 1986, IEC/EN 60939 (applies to AC and DC applications)  Laces for -07 version: UL 94 W-1 Terminal plastic for -06/-08 version: UL 94 V-0 UL 1283, CSA 22.2 No. 8 1986, IEC/EN 60939  UL 1283, CSA 22.2 No. 8 1986, IEC/EN 60939  Il acc. IEC 60664-1  2000m (above derating applies)**  Rated currents		
High potential test voltage  P -> PE 2000 VAC for 2 sec P -> PE 2500 VAC for 2 sec (B types) P -> N 1100 VDC for 2 sec  Temperature range (operation and storage)  Certified to  UL 1283, CSA 22.2 No. 8 1986, IEC/EN 60939 (applies to AC and DC applications)  Flammability corresponding to  Laces for -07 version: UL 94 VW-1 Terminal plastic for -06/-08 version: UL 94 V-0 Grommet for -07 version: UL 94 V-0  UL 1283, CSA 22.2 No. 8 1986, IEC/EN 60939  UL 1283, CSA 22.2 No. 8 1986, IEC/EN 60939  Il acc. IEC 60664-1  Pollution degree  2 acc. IEC 60664-1  Altitude	Rated voltage*	· · · · · · · · · · · · · · · · · · ·
P -> PE 2500 VAC for 2 sec (B types) P -> N 1100 VDC for 2 sec  Temperature range (operation and storage)  Certified to  UL 1283, CSA 22.2 No. 8 1986, IEC/EN 60939 (applies to AC and DC applications)  Flammability corresponding to  Laces for -07 version: UL 94 VW-1 Terminal plastic for -06/-08 version: UL 94 V-0 Grommet for -07 version: UL 94 V-0  UL 1283, CSA 22.2 No. 8 1986, IEC/EN 60939  UL 1283, CSA 22.2 No. 8 1986, IEC/EN 60939  Overvoltage category  Il acc. IEC 60664-1  Pollution degree  Altitude  2000m (above derating applies)**	Operating frequency	DC to 400 Hz
Certified to  UL 1283, CSA 22.2 No. 8 1986, IEC/EN 60939 (applies to AC and DC applications)  Flammability corresponding to  Laces for -07 version: UL 94 VW-1 Terminal plastic for -06/-08 version: UL 94 V-0 Grommet for -07 version: UL 94 V-0  UL 1283, CSA 22.2 No. 8 1986, IEC/EN 60939  Overvoltage category  Pollution degree  2 acc. IEC 60664-1  Altitude  2000m (above derating applies)**	High potential test voltage	P -> PE 2500 VAC for 2 sec (B types)
AC and DC applications)  Flammability corresponding to  Laces for -07 version: UL 94 VW-1 Terminal plastic for -06/-08 version: UL 94 V-0 Grommet for -07 version: UL 94 V-0  UL 1283, CSA 22.2 No. 8 1986, IEC/EN 60939  Overvoltage category  Pollution degree  2 acc. IEC 60664-1  Altitude  Altitude	Temperature range (operation and storage)	-25°C to +100°C (25/100/21)**
Terminal plastic for -06/-08 version: UL 94 V-0 Grommet for -07 version: UL 94 V-0 UL 1283, CSA 22.2 No. 8 1986, IEC/EN 60939 Overvoltage category Il acc. IEC 60664-1 Pollution degree Altitude 2000m (above derating applies)**	Certified to	
Overvoltage category  Pollution degree  Altitude  Il acc. IEC 60664-1  2 acc. IEC 60664-1  2000m (above derating applies)**	Flammability corresponding to	Terminal plastic for -06/-08 version: UL 94 V-0
Pollution degree 2 acc. IEC 60664-1 Altitude 2000m (above derating applies)**	Design corresponding to	UL 1283, CSA 22.2 No. 8 1986, IEC/EN 60939
Altitude 2000m (above derating applies)**	Overvoltage category	II acc. IEC 60664-1
	Pollution degree	2 acc. IEC 60664-1
Rated currents 6	Altitude	2000m (above derating applies)**
	Rated currents	6

<sup>\*</sup> maximum RMS operating voltage at rated frequency or the maximum DC operating voltage \*\* for dedicated requests exceeding this specification (e.g. -40  $^{\circ}$ C or higher altitude) please contact your local Schaffner Sales office

## Approvals & Compliances









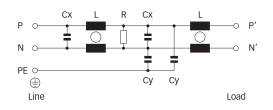
#### **Features and Benefits**

- FN 2080 two-stage filters are designed for easy and fast chassis mounting
- FN 2080 B versions without capacitors to earth comply to 1MOP for ME (medical equipment) acc. IEC 60601-1
- FN 2808 A version with low capacitance to earth for safety critical applications with necessity for low leakage currents
- All filters provide a high conducted attenuation performance, based on chokes with high saturation resistance and excellent thermal behavior
- FN 2080 two-stage filters are designed with good low frequency attenuation
- FN 2080 filters are also available as single- stage filters
- FN 2080 filters are also available with two common mode choke configuration (FN 2070 series)
- Various terminal options allow you to select the desired connection style

## **Typical Applications**

- Electrical and electronic equipment
- Lighting applications (due to high differential mode inductance)
- Consumer goods
- Household equipment
- Building automation
- Industrial applications
- Machinery
- Medical equipment
- Electronic data processing equipment
- Office automation and datacom equipment
- Various noisy applications requiering good filter performance

#### Typical electrical schematic



## **General Specification**

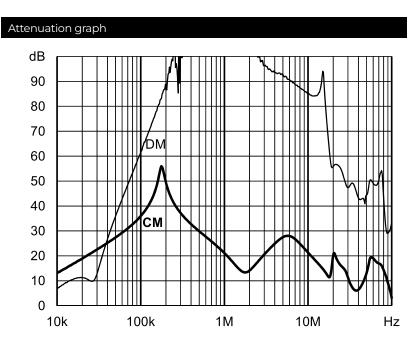
Voltage AC	250 (Volt)
Nominal Frequency	50
Rated Current @ambient	6
Ambient temperature [°C]	40

# **Electric Specification**

Input terminal	06 - faston 6.3x0.8/sold lug
Output terminal	06 - faston 6.3x0.8/sold lug
Resistance	220 (Kiloohm)

## **Attenuation Specification**

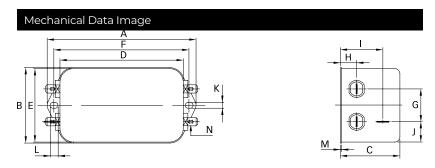
DM attenuation @ 150kHz [dB]	38 (Decibels)
Inductance L1 [µH]	7.8 (Millihenry)
Inductance L2 [µH]	110
Capacitance Cx1 [µF]	1 (Microfarad)



# **Mechanic Specification**

Length [mm]	94
Width [mm]	56
Height [mm]	45.4
Volume [cm3]	239 (Cubic Centimeter)
NetWeight [g]	470 (Gram)
Power Loss [W]	5.7 (Watt)

## **Schaffner schemes**



### **Dimensions**

A [mm]	113.5
B [mm]	57.5
C [mm]	45.4
D [mm]	94
E [mm]	56
F [mm]	103
G [mm]	25
H [mm]	12.4
I [mm]	32.4
J [mm]	15.5
K [mm]	4.4
L [mm]	6
M [mm]	1-
N [mm]	6.3 x 0.8
O [mm]	8.4
P [mm]	18