

## FN2060-1-06

SAP Code: 800572



- Chassis mount
- 1 A EMC filter with fast-ons
- General
- 1 Phase

Buy article now



### **Family Technical Specifications**

Rated voltage*  250 VAC, 50/60 Hz 250 VDC  Operating frequency  DC to 400 Hz  Rated currents  1  High potential test voltage  P -> PE 2000 VAC for 2 sec P -> PE 2500 VAC for 2 sec (B types) P -> N 1100 VDC for 2 sec
Rated currents  1  High potential test voltage  P -> PE 2000 VAC for 2 sec P -> PE 2500 VAC for 2 sec (B types)
High potential test voltage  P -> PE 2000 VAC for 2 sec P -> PE 2500 VAC for 2 sec (B types)
P -> PE 2500 VAC for 2 sec (B types)
Temperature range (operation and storage) -25°C to +100°C (25/100/21)**
Certified to UL 1283, CSA 22.2 No. 8 1986, IEC/EN 60939 (applies to AC and DC applications)
Flammability corresponding to  Laces for -07 version: UL 94 VW-1  Terminal plastic for -06/-08 version: UL 94 V-0  Grommet for -07 version: UL 94 V-0
Design corresponding to UL 1283, CSA 22.2 No. 8 1986, IEC/EN 60939
Overvoltage category II acc. IEC 60664-1
Pollution degree 2 acc. IEC 60664-1
Altitude 2000m (above derating applies)**

<sup>\*</sup> maximum RMS operating voltage at rated frequency or the maximum DC operating voltage \*\* for dedicated requests exceeding this specification (e.g. -40  $^{\circ}$ C or higher altitude) please contact your local Schaffner Sales office

### Approvals & Compliances











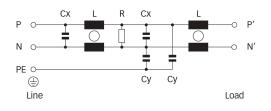
#### **Features and Benefits**

- FN 2060 two-stage filters are designed for easy and fast chassis mounting
- FN 2060 B versions without capacitors to earth comply to 1MOP for ME (medical equipment) acc. IEC 60601-1
- FN 2060 A version with low capacitance to earth for safety critical applications with necessity for low leakage currents
- All filters provide a high conducted attenuation performance, based on chokes with high saturation resistance and excellent thermal behavior
- FN 2060 two-stage filters are designed for noisy applications requiering good differential and common-mode attenuation
- FN 2060 filters are also available as single-stage filters (FN 2010 series)
- Various terminal options allow you to select the desired connection style

## **Typical Applications**

- Electrical and electronic equipment
- Consumer goods
- Household equipment
- Building automation
- Industrial applications
- Machinery
- Medical equipment
- Electronic data processing equipment
- Office automation and datacom equipment
- Various noisy applications requiering good filter performance

#### Typical electrical schematic



## **General Specification**

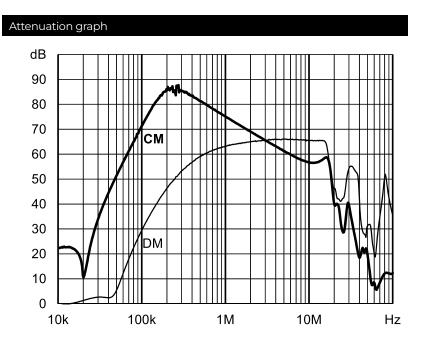
Voltage AC	250 (Volt)
Nominal Frequency	50
Rated Current @ambient	1
Ambient temperature [°C]	40

# **Electric Specification**

Leakage current (IEC60939) [mA]	0.66
Leakage current (Schaffner) [mA]	1.33
Input terminal	06 - faston 6.3x0.8/sold lug
Output terminal	06 - faston 6.3x0.8/sold lug
Resistance	1000 (Kiloohm)

## **Attenuation Specification**

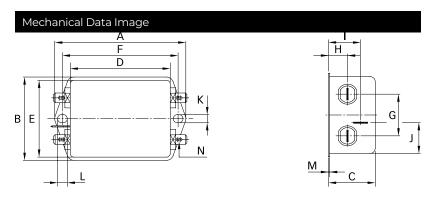
CM attenuation @ 150kHz [dB]	41 (Decibels)
DM attenuation @ 150kHz [dB]	57 (Decibels)
Inductance L1 [µH]	12 (Millihenry)
Capacitance Cx1 [µF]	0.22 (Microfarad)
Capacitance Cyl [nF]	4.7 (Nanofarad)



# **Mechanic Specification**

Length [mm]	50.5
Width [mm]	44.5
Height [mm]	29.3
Volume [cm3]	66 (Cubic Centimeter)
NetWeight [g]	90 (Gram)
Power Loss [W]	1.6 (Watt)

## Schaffner schemes



## **Dimensions**

A [mm]	71
B [mm]	46.6
C [mm]	29.3
D [mm]	50.5
E [mm]	44.5
F [mm]	61
G [mm]	21
H [mm]	10.8
I [mm]	19.3
J [mm]	20.1
K [mm]	5.3
L [mm]	6.3
M [mm]	0.7
N [mm]	6.3 x 0.8
O [mm]	8.3
P [mm]	14