

FN2070A-6-06

SAP Code: 800765



- Chassis mount
- 6 A EMC filter with fast-ons
- General
- 1 Phase

Buy article now



Family Technical Specifications

Rated voltage*250 VAC, 50/60 Hz 250 VDCOperating frequencyDC to 400 HzHigh potential test voltageP → PE 2000 VAC for 2 sec P → PE 2500 VAC for 2 sec (B types) P → N 1100 VDC for 2 secTemperature range (operation and storage)-25°C to +100°C (25/100/21)**Certified toUL 1283, CSA 22.2 No. 8 1986, IEC/EN 60939 (applies to AC and DC applications)Flammability corresponding toLaces for -07 version: UL 94 VW-1 Terminal plastic for -06/-08 version: UL 94 V-0 Grommet for -07 version: UL 94V-0Design corresponding toUL 1283, CSA 22.2 No. 8 1986, IEC/EN 60939Overvoltage categoryII acc. IEC 60664-1Pollution degree2 acc. IEC 60664-1Altitude2000m (above derating applies)**Rated currents6		
High potential test voltage P -> PE 2000 VAC for 2 sec P -> PE 2500 VAC for 2 sec (B types) P -> N 1100 VDC for 2 sec Temperature range (operation and storage) Certified to UL 1283, CSA 22.2 No. 8 1986, IEC/EN 60939 (applies to AC and DC applications) Flammability corresponding to Laces for -07 version: UL 94 VW-1 Terminal plastic for -06/-08 version: UL 94 V-0 Grommet for -07 version: UL 94V-0 UL 1283, CSA 22.2 No. 8 1986, IEC/EN 60939 UL 1283, CSA 22.2 No. 8 1986, IEC/EN 60939 Il acc. IEC 60664-1 Pollution degree Altitude 2000m (above derating applies)**	Rated voltage*	'
P -> PE 2500 VAC for 2 sec (B types) P -> N 1100 VDC for 2 sec Temperature range (operation and storage) Certified to UL 1283, CSA 22.2 No. 8 1986, IEC/EN 60939 (applies to AC and DC applications) Flammability corresponding to Laces for -07 version: UL 94 VW-1 Terminal plastic for -06/-08 version: UL 94 V-0 Grommet for -07 version: UL 94V-0 UL 1283, CSA 22.2 No. 8 1986, IEC/EN 60939 UL 1283, CSA 22.2 No. 8 1986, IEC/EN 60939 Overvoltage category Il acc. IEC 60664-1 Pollution degree 2 acc. IEC 60664-1 2000m (above derating applies)**	Operating frequency	DC to 400 Hz
Certified to UL 1283, CSA 22.2 No. 8 1986, IEC/EN 60939 (applies to AC and DC applications) Flammability corresponding to Laces for -07 version: UL 94 VW-1 Terminal plastic for -06/-08 version: UL 94 V-0 Grommet for -07 version: UL 94V-0 UL 1283, CSA 22.2 No. 8 1986, IEC/EN 60939 Overvoltage category Pollution degree 2 acc. IEC 60664-1 Altitude 2000m (above derating applies)**	High potential test voltage	P -> PE 2500 VAC for 2 sec (B types)
AC and DC applications) Laces for -07 version: UL 94 VW-1 Terminal plastic for -06/-08 version: UL 94 V-0 Grommet for -07 version: UL 94V-0 UL 1283, CSA 22.2 No. 8 1986, IEC/EN 60939 Overvoltage category Pollution degree Altitude AC and DC applications) Laces for -07 version: UL 94 VW-1 Terminal plastic for -06/-08 version: UL 94 V-0 Grommet for -07 version: UL 94 VW-1 It acc. IEC 60664-1 2 acc. IEC 60664-1 2000m (above derating applies)**	Temperature range (operation and storage)	-25°C to +100°C (25/100/21)**
Terminal plastic for -06/-08 version: UL 94 V-0 Grommet for -07 version: UL 94V-0 UL 1283, CSA 22.2 No. 8 1986, IEC/EN 60939 Overvoltage category Il acc. IEC 60664-1 Pollution degree 2 acc. IEC 60664-1 2000m (above derating applies)**	Certified to	
Overvoltage category Pollution degree Altitude II acc. IEC 60664-1 2 acc. IEC 60664-1 2000m (above derating applies)**	Flammability corresponding to	Terminal plastic for -06/-08 version: UL 94 V-0
Pollution degree 2 acc. IEC 60664-1 Altitude 2000m (above derating applies)**	Design corresponding to	UL 1283, CSA 22.2 No. 8 1986, IEC/EN 60939
Altitude 2000m (above derating applies)**	Overvoltage category	II acc. IEC 60664-1
	Pollution degree	2 acc. IEC 60664-1
Rated currents 6	Altitude	2000m (above derating applies)**
	Rated currents	6

^{*} maximum RMS operating voltage at rated frequency or the maximum DC operating voltage ** for dedicated requests exceeding this specification (e.g. -40 $^{\circ}$ C or higher altitude) please contact your local Schaffner Sales office

Approvals & Compliances











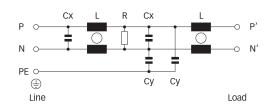
Features and Benefits

- FN2070 two-stage filters are designed for easy and fast chassis mounting
- FN2070 B versions without capacitors to earth comply to 1MOP for ME (medical equipment) acc. IEC 60601-1
- FN2070 A version with low capacitance to earth for safety critical applications with necessity for low leakage currents
- All filters provide a high conducted attenuation performance, based on chokes with high saturation resistance and excellent thermal behavior
- FN2070 two-stage filters are designed for high frequency attenuation
- FN2070 filters are also available as single- stage filters (FN2030 series)
- FN2070 filters are also available with differential mode choke (FN2080 series)
- Various terminal options allow you to select the desired connection style

Typical Applications

- Electrical and electronic equipment
- Consumer goods
- Household equipment
- Building automation
- Industrial applications
- Machinery
- Medical equipment
- Electronic data processing equipment
- Office automation and datacom equipment
- Various noisy applications requiering good filter performance
- Single Phase Motor Drives

Typical electrical schematic



General Specification

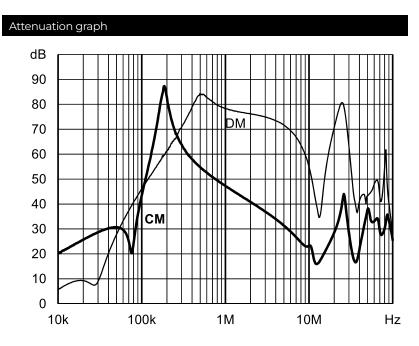
Voltage AC	250 (Volt)
Nominal Frequency	50
Rated Current @ambient	6
Ambient temperature [°C]	40

Electric Specification

Leakage current (IEC60939) [mA]	0.07
Leakage current (Schaffner) [mA]	0.14
Input terminal	06 - faston 6.3x0.8/sold lug
Output terminal	06 - faston 6.3x0.8/sold lug
Resistance	220 (Kiloohm)

Attenuation Specification

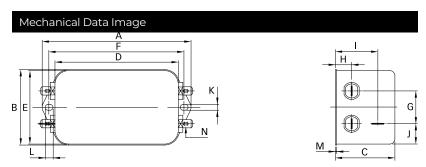
CM attenuation @ 150kHz [dB]	17 (Decibels)
DM attenuation @ 150kHz [dB]	76 (Decibels)
Inductance L1 [µH]	7.8 (Millihenry)
Capacitance Cx1 [µF]	1 (Microfarad)
Capacitance Cyl [nF]	0.47 (Nanofarad)



Mechanic Specification

Length [mm]	94
Width [mm]	56
Height [mm]	45.4
Volume [cm3]	239 (Cubic Centimeter)
NetWeight [g]	450 (Gram)
Power Loss [W]	3.2 (Watt)

Schaffner schemes



Dimensions

A [mm]	113.5
B [mm]	57.5
C [mm]	45.4
D [mm]	94
E [mm]	56
F [mm]	103
G [mm]	25
H [mm]	12.4
I [mm]	32.4
J [mm]	15.5
K [mm]	4.4
L [mm]	6
M [mm]	1
N [mm]	6.3 × 0.8
O [mm]	8.4
P [mm]	18